Ś

Projector self-consistent DFT+U using nonorthogonal generalized Wannier functions

David D. O'Regan,^{1,*} Nicholas D. M. Hine,^{1,2} Mike C. Payne,¹ and Arash A. Mostofi²

¹Cavendish Laboratory, University of Cambridge, J. J. Thomson Avenue, Cambridge CB3 0HE, United Kingdom

²The Thomas Young Centre, Imperial College London, London SW7 2AZ, United Kingdom

(Received 5 July 2010; published 5 August 2010)

We present a formulation of the density-functional theory+Hubbard model (DFT+U) method that is selfconsistent over the choice of Hubbard projectors used to define the correlated subspaces. In order to overcome the arbitrariness in this choice, we propose the use of nonorthogonal generalized Wannier functions (NGWFs) as projectors for the DFT+U correction. We iteratively refine these NGWF projectors and, hence, the DFT +U functional, such that the correlated subspaces are fully self-consistent with the DFT+U ground state. We discuss the convergence characteristics of this algorithm and compare ground-state properties thus computed with those calculated using hydrogenic projectors. Our approach is implemented within, but not restricted to, a linear-scaling DFT framework, opening the path to DFT+U calculations on systems of unprecedented size.

DOI: 10.1103/PhysRevB.82.081102

PACS number(s): 71.15.Mb, 31.15.E-, 71.15.Ap

The physics of localized electrons bound to transition metal or Lanthanoid ions is important for understanding and harnessing the behavior of complex systems such as molecular magnets,¹ inorganic catalysts,² and the organometallic molecules that facilitate some of the most critical chemical reactions in biochemistry.³

Despite its success at predicting ground-state properties of materials, Kohn-Sham density-functional theory (DFT) (Ref. 4) fails to describe the physics of such "correlated-electron" systems when local or semilocal exchange-correlation (XC) functionals are used, often predicting results that are not only quantitatively but qualitatively inconsistent with experiment.⁵ The origin of this apparent failure has been understood since the work of Perdew *et al.*⁶ and is related to the unphysical curvature of the energy functional with respect to electronic occupation number^{7,8} inherent to such functionals unless a self-interaction correction is employed.⁹

DFT+Hubbard U (DFT+U) (Ref. 10) is a simple, computationally inexpensive method for improving the description of on-site Coulomb interactions provided by conventional XC functionals and, hence, for extending the range of applicability of DFT to strongly correlated materials.

The principle of DFT+U is to divide the system into a delocalized, free-electron-like part, the "bath," which is well-described by conventional XC functionals, and a set of "correlated sites" which is not. The XC functional for electrons associated with these sites is then explicitly augmented with screened Coulomb interactions, the form of which are inspired by the Hubbard model,¹¹ together with a double-counting term to correct for the component already included within the XC functional.

The correlated sites are defined by a set of 3d and/or 4f atomiclike orbitals, or "Hubbard projectors," that are chosen *a priori*. Projector functions that are commonly used include hydrogenic wave functions,⁷ maximally localized Wannier functions,¹² and linear muffin-tin orbital-type orbitals.^{5,10} This arbitrariness constitutes an unsatisfactory, adjustable parameter in the DFT+U method.

In this Rapid Communication, we present an approach in which the ambiguity in the choice of Hubbard projectors is removed, and in which they are determined self-consistently with respect to the DFT+U ground state. We first outline the theoretical framework of our approach and present results of calculations on ligated iron porphyrin (FeP). We examine the adequacy of hydrogenic orbitals as Hubbard projectors and, in particular, the sensitivity of the results to the form of these orbitals. We show that optimized nonorthogonal generalized Wannier functions (NGWFs) provide an unambiguous and natural choice for Hubbard projectors and we introduce a technique for self-consistently delineating the subspaces in which correlation effects play an important role.

Our implementation is within the framework of linearscaling DFT, however, the same self-consistent projector methodology may be applied to any DFT approach that solves for localized Wannier-type functions [either directly, or indirectly in a post-processing step using an interface to a code such as WANNIER90 (Ref. 13)]. Furthermore, our approach may be readily combined with recently proposed methods to calculate *U* parameters from first principles,^{7,14} facilitating entirely parameter-free and self-consistent DFT+*U* calculations.

The Hubbard energy correction term in DFT+U can be interpreted as a functional that penalizes the unphysical noninteger occupancy of the spatially localized d or f orbitals, those that are most prone to the spurious self-interaction present in standard DFT XC functionals.

We use a rotationally invariant correction term

$$E_{U} = \sum_{l\sigma} \frac{U^{(l)(\sigma)}}{2} \left[\sum_{m} n_{m}^{m} - \sum_{mm'} n_{m}^{m'} n_{m'}^{m} \right]^{(l)(\sigma)},$$
(1)

where $U^{(I)(\sigma)}$ represents the screened Coulomb repulsion between electrons of spin σ , localized on the correlated site *I*. Equation (1) is, in effect, a penalty functional for deviation from idempotency of the projection of the single-particle density-matrix onto each correlated subspace.

The occupancy matrix in the case of a set of *M* nonorthogonal Hubbard projectors $|\varphi_m^{(l)}\rangle$, $m \in \{1, ..., M\}$, localized on site *I*, is given by

PHYSICAL REVIEW B 82, 081102(R) (2010)

$$n_m^{(l)(\sigma)m'} = \sum_{i\mathbf{k}} f_{i\mathbf{k}}^{(\sigma)} \langle \psi_{i\mathbf{k}}^{(\sigma)} | \hat{P}_m^{(l)m'} | \psi_{i\mathbf{k}}^{(\sigma)} \rangle, \qquad (2)$$

where $\psi_{i\mathbf{k}}^{(\sigma)}$ is a Kohn-Sham eigenstate for spin channel σ with band index *i*, crystal momentum **k**, and occupancy $f_{i\mathbf{k}}^{(\sigma)}$, and $\hat{P}_m^{(l)m'} = |\varphi_m^{(l)}\rangle\langle\varphi^{(l)m'}|$ is the Hubbard projection operator. The contravariant dual vectors $|\varphi^{(l)m}\rangle$ are related to the covariant projectors through the site-centered overlap matrix $O_{mm'}^{(I)} = \langle\varphi_m^{(I)}|\varphi_{m'}^{(I)}\rangle$ which is a metric on the correlated subspace $C^{(l)}: |\varphi^{(l)m}\rangle = |\varphi_m^{(l)}\rangle O^{(l)m'm}; O^{(l)m'm''}O_{m'm}^{(l)} = \delta_m^{n'}.$

Our definition of the occupancy matrix differs to that of Refs. 15 and has the following desirable properties: the expressions are tensorially correct; the energy and resulting potential are rotationally invariant; the resulting potential is Hermitian and localized to the correlated site; and the trace of the occupancy matrix gives the occupancy of the correlated site.¹⁶ The contravariant metric $O^{(l)mm'}$ is calculated only as an inverse of the covariant overlap matrix $O^{(l)}_{mm'}$, therefore, the duals of the Hubbard projectors are also localized to the site. As a result, and in contrast with previously proposed approaches to DFT+U models using nonorthogonal projectors, the DFT+U potential constructed from the tensorially consistent energy for a given correlated site remains manifestly local to that site. We note that for the special case of an orthogonal set of projectors on each site, the projection operator is self-adjoint and the above expressions reduce to the DFT+U correction of Refs. 7.

Any set of localized functions may, in principle, be used as Hubbard projectors with which to define the occupancy matrix. Solutions of appropriate orbital symmetry of the hydrogenic Schrödinger equation, such as atomiclike or linear muffin-tin orbitals, are a common choice.^{5,10,14} These are generally characterized by an effective charge Z that determines their spatial diffuseness. For a given value of U, results of DFT+U calculations with different values chosen for Z will not necessarily yield the same ground-state properties.^{14,17} Notwithstanding, hydrogenic orbitals may be inappropriate in cases in which the orbitals of the correlated manifold differ significantly from atomic wave functions.

In order to obtain accurate occupancies, a set of projectors is required which adequately accounts for electronic hybridization and which, if possible, is defined unambiguously for the system under study. Wannier functions, in particular maximally localized Wannier functions (MLWFs),¹⁸ form just such an accurate minimal basis. They have been used with good effect to augment DFT with localized many-body interactions,¹⁹ and there is numerical evidence to suggest that MLWFs constitute the projector set which maximizes the *U* parameter.¹²

We work with the single-particle density matrix, which is expressed in separable form²⁰ $\rho(\mathbf{r}, \mathbf{r}') = \sum_{\alpha\beta} \phi_{\alpha}(\mathbf{r}) K^{\alpha\beta} \phi_{\beta}(\mathbf{r}')$ in terms of a localized basis of NGWFs (Ref. 21) { $\phi_{\alpha}(\mathbf{r})$ }, related to the Kohn-Sham eigenstates by a linear transformation $\psi_n^{(\sigma)}(\mathbf{r}) = \sum_{\alpha} \phi_{\alpha}(\mathbf{r}) M_n^{(\sigma)\alpha}$. The density kernel $K^{\alpha\beta} = \langle \phi^{\alpha} | \hat{\rho} | \phi^{\beta} \rangle$ is the representation of the single-particle density operator $\hat{\rho}$ in terms of the contravariant duals { $\phi^{\alpha}(\mathbf{r})$ } of the NGWFs, which satisfy $\langle \phi_{\alpha} | \phi^{\beta} \rangle = \delta_{\alpha}^{\beta}$. The NGWFs are in turn expanded in terms of a systematic basis of FourierLagrange, or psinc,²² functions. The size of this basis is determined by an energy cutoff, akin to a plane-wave kineticenergy cutoff, with respect to which calculations are converged. The DFT energy functional is iteratively minimized with respect to both the density kernel and the NGWF expansion coefficients. The minimization scheme in the ONETEP linear-scaling code is detailed in Refs. 23.

These NGWFs, therefore, are a readily accessible set of localized orbitals which are calculated with linear-scaling computational cost. Similarly to MLWFs, NGWF centers may be used to calculate polarizabilities.¹⁶ Thus, in this framework, it is natural to use a localized subset of Wannier functions obtained at the end of a ground-state calculation, with appropriate orbital character, as Hubbard projectors for defining the DFT+U occupancy matrix. NGWFs are adapted to their chemical environment, reflecting the balance between the competing tendencies of electron itinerancy and localization in strongly correlated systems and, as a result, provide an accurate representation of the occupancy of the correlated site.

We propose a projector self-consistent scheme whereby the Hubbard projectors are determined self-consistently by iteratively solving for the Kohn-Sham ground-state using the Hubbard projectors defined by NGWFs from the DFT+Uground-state energy calculation of the previous iteration. In this way, the Hubbard projectors converge to those that are optimally adapted for their own DFT+U ground-state density. This scheme, as we go on to show, rapidly and monotonically converges to an unambiguously defined DFT+Uground state which, for a given U parameter, is of lowest energy. In other words, the DFT+U energy functional is additionally minimized with respect to the set of localized NGWF projectors that are, at convergence, self-consistent with the DFT+U calculation from which they are determined.

We applied our method to FeP. Metalloporphyrin systems, such as FeP, play an important role in biochemistry. The ability of metalloporphyrins to bind simple molecules is of interest, particularly in the case of FeP which can have a greater affinity for CO and NO than O_2 , resulting in hindrance of respiration.

We performed fully converged energy minimization on FeP, and its complex with carbon monoxide, using the ONETEP code.²³ We used spin-polarized DFT+U within the PBE generalized-gradient (GGA) (Ref. 24) and pseudopotential²⁵ approximations. An equivalent plane-wave kinetic-energy cutoff of 1000 eV was used with a cubic simulation cell of side length 37 Å. The NGWFs were spatially restricted to atom-centered spheres of radius 5.3 Å and no density kernel truncation was applied. Since the principal focus of this study was the dependence of computed DFT +U ground-state properties on variations in the Hubbard projectors for a given U value, optimized PBE (U=0 eV) structures were used.

Shown in Fig. 1, is the interaction energy between FeP and CO as an illustration that the binding affinity between moieties in DFT+U can be strongly influenced by the localization of the Hubbard projectors. As can be seen, binding affinity is by no means uniquely defined when hydrogenic projectors are used, although this may be partly compensated

PROJECTOR SELF-CONSISTENT DFT+U USING...

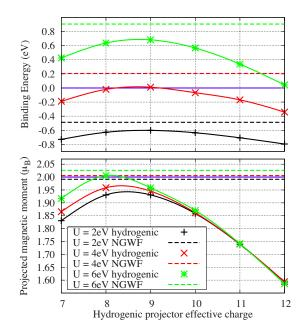


FIG. 1. (Color online) The interaction energy, positive for an unbound ligand, of the CO and FeP moieties (top panel) and the magnetic dipole moment projected onto the correlated manifold of triplet-state FeP (bottom panel). Both are plotted at various U as a function of the effective charge Z used to define the hydrogenic projectors (solid lines) while dashed lines show those quantities calculated with self-consistent NGWF Hubbard projectors. Solid horizontal lines indicate the binding threshold (top) and the ideal projected moment (bottom).

by a projector-dependent first principles^{7,14} U parameter. At U=6 eV it varies from approximately 0.04–0.69 eV over the range of Z considered; at U=4 eV the result is even qualitatively ambiguous as a function of Z. Using self-consistent NGWF projectors (dashed lines) generally results in energetically less favorable ligand binding, demonstrating that, for a given value of U, NGWF projectors more effectively counteract the spurious tendency of GGA functionals to overbind ligands to FeP.²⁶ Also shown in Fig. 1, the projected magnetic dipole moment of FeP in its ground state varies strongly with the value of Z chosen for hydrogenic projectors (solid line) with only a narrow range of Z at U=6 eV giving values that are close to the expected $2.0\mu_{\rm B}$ for optimal projectors. Moreover, a pathological inconsistency with experiment emerges in that U values of sufficient magnitude to achieve the requisite moment (for some Z) bring us into the unphysical regime where FeP+CO binding is disfavored. Conversely, the use of self-consistent NGWF projectors (dashed) results in a projected magnetic moment which lies within the physically reasonable range and is rather insensitive to U.

Figure 2 demonstrates the stable convergence of the Hubbard projector self-consistency scheme for FeP+CO at different values of U. Each data point represents an individual variational total-energy minimization, wherein the Hubbard projectors are reconstructed from the optimized ground-state NGWFs from the previous iteration. The energy decreases rapidly as the projectors are refined, converging within a small number of iterations. This confirms our understanding

PHYSICAL REVIEW B 82, 081102(R) (2010)

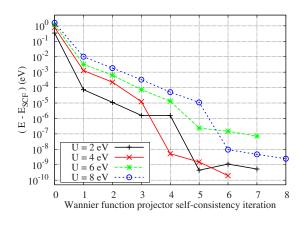


FIG. 2. (Color online) The difference in total energy E and the total energy at projector self-consistency E_{SCF} as a function of the projector self-consistency iteration. The procedure is initialized (iteration 0) with a set of hydrogenic 3*d* projectors to construct the correlated subspace, using the Clementi-Raimondi (Ref. 27) effective charge of Z=11.17 for iron 3*d* orbitals.

that the Wannier are optimally adapted for the hybridized character of the electronic orbitals while minimizing the energy. In this way, more spatially diffuse self-interaction corrections are introduced than with purely atomic orbitals, in a complimentary manner to such methods as DFT+U+V (Ref. 28) which allow more general interaction terms between sites.

Since we reuse the self-consistent density from the previous projector iteration to initialize the following iteration, much fewer NGWF optimization steps are required at each successive projector update step. As demonstrated in Fig. 3, this results in an overall computational effort for achieving projector self-consistency that is only a small overhead compared to the conventional approach.

In order to achieve meaningful insight into the U dependence of bond formation, it is necessary to allow for Hubbard projector update consistent with variations in the molecular geometry. We stress that ionic force expressions are not complicated by the inclusion of self-consistent Hubbard projectors with no additional terms appearing over those in conventional DFT+U.

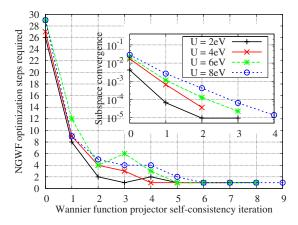


FIG. 3. (Color online) The number of NGWF optimization steps needed to converge the total energy for each projector self-consistency iteration for FeP+CO. Shown inset is the convergence of the correlated subspace, as quantified by its 3*d*-orbital character.

O'REGAN et al.

*ddo20@cam.ac.uk

- ¹J. S. Miller and A. J. Epstein, Angew. Chem., Int. Ed. Engl. **33**, 385 (1994).
- ²B. C. H. Steele and A. Heinzel, Nature (London) **414**, 345 (2001).
- ³R. H. Holm, P. Kennepohl, and E. I. Solomon, Chem. Rev. **96**, 2239 (1996).
- ⁴P. Hohenberg and W. Kohn, Phys. Rev. **136**, B864 (1964); W. Kohn and L. J. Sham, *ibid*. **140**, A1133 (1965).
- ⁵K. Terakura, T. Oguchi, A. R. Williams, and J. Kübler, Phys. Rev. B **30**, 4734 (1984); S. L. Dudarev, G. A. Botton, S. Y. Savrasov, C. J. Humphreys, and A. P. Sutton, *ibid.* **57**, 1505 (1998).
- ⁶J. P. Perdew, R. G. Parr, M. Levy, and J. L. Balduz, Phys. Rev. Lett. **49**, 1691 (1982).
- ⁷M. Cococcioni and S. de Gironcoli, Phys. Rev. B **71**, 035105 (2005); H. J. Kulik, M. Cococcioni, D. A. Scherlis, and N. Marzari, Phys. Rev. Lett. **97**, 103001 (2006).
- ⁸A. J. Cohen, P. Mori-Sanchez, and W. Yang, Science **321**, 792 (2008).
- ⁹A. Svane and O. Gunnarsson, Phys. Rev. Lett. **65**, 1148 (1990).
- ¹⁰ V. I. Anisimov, J. Zaanen, and O. K. Andersen, Phys. Rev. B 44, 943 (1991); V. I. Anisimov, I. V. Solovyev, M. A. Korotin, M. T. Czyżyk, and G. A. Sawatzky, *ibid.* 48, 16929 (1993).
- ¹¹J. Hubbard, Proc. R. Soc. London, Ser. A **276**, 238 (1963); **277**, 237 (1964); **281**, 401 (1964).
- ¹²T. Miyake and F. Aryasetiawan, Phys. Rev. B 77, 085122 (2008).
- ¹³A. A. Mostofi, J. R. Yates, Y.-S. Lee, I. Souza, D. Vanderbilt, and N. Marzari, Comput. Phys. Commun. **178**, 685 (2008).
- ¹⁴W. E. Pickett, S. C. Erwin, and E. C. Ethridge, Phys. Rev. B 58, 1201 (1998).
- ¹⁵ M. J. Han, T. Ozaki, and J. Yu, Phys. Rev. B **73**, 045110 (2006); K. K. H. Eschrig and I. Chaplygin, J. Solid State Chem. **176**,

calculating U from first principles,^{7,14} this work opens up the possibility of parameter-free DFT+U calculations on large systems.

PHYSICAL REVIEW B 82, 081102(R) (2010)

This research was supported by EPSRC, RCUK, and the National University of Ireland. Calculations were performed on the Cambridge HPCS Darwin computer under EPSRC Grant No. EP/F032773/1.

482 (2003).

- ¹⁶Further details to appear in a forthcoming paper.
- ¹⁷S. Fabris, S. de Gironcoli, S. Baroni, G. Vicario, and G. Balducci, Phys. Rev. B **72**, 237102 (2005).
- ¹⁸N. Marzari and D. Vanderbilt, Phys. Rev. B 56, 12847 (1997).
- ¹⁹F. Lechermann, A. Georges, A. Poteryaev, S. Biermann, M. Posternak, A. Yamasaki, and O. K. Andersen, Phys. Rev. B 74, 125120 (2006).
- ²⁰R. McWeeny, Rev. Mod. Phys. **32**, 335 (1960).
- ²¹C.-K. Skylaris, A. A. Mostofi, P. D. Haynes, O. Diéguez, and M. C. Payne, Phys. Rev. B 66, 035119 (2002).
- ²² A. A. Mostofi, P. D. Haynes, C.-K. Skylaris, and M. C. Payne, J. Chem. Phys. **119**, 8842 (2003); D. Baye and P.-H. Heenen, J. Phys. A **19**, 2041 (1986).
- ²³C.-K. Skylaris, P. D. Haynes, A. A. Mostofi, and M. C. Payne, J. Chem. Phys. **122**, 084119 (2005); P. D. Haynes, C.-K. Skylaris, A. A. Mostofi, and M. C. Payne, Chem. Phys. Lett. **422**, 345 (2006).
- ²⁴J. P. Perdew, K. Burke, and M. Ernzerhof, Phys. Rev. Lett. 77, 3865 (1996).
- ²⁵Pseudopotentials of the form described in A. M. Rappe, K. M. Rabe, E. Kaxiras, and J. D. Joannopoulos, Phys. Rev. B 41, 1227 (1990) were generated using the OPIUM code, http://opium.sourceforge.net, using the GGA input parameters available therein, albeit with a scalar-relativistic correction for all species and, for iron, a nonlinear core correction of Fuchs-Scheffler characteristic radius 1.3 a.u. and core radius of 2.0 a.u.
- ²⁶D. A. Scherlis, M. Cococcioni, P. Sit, and N. Marzari, J. Phys. Chem. B **111**, 7384 (2007).
- ²⁷E. Clementi and D. L. Raimondi, J. Chem. Phys. **38**, 2686 (1963).
- ²⁸ V. L. Campo Jr. and M. Cococcioni, J. Phys.: Condens. Matter 22, 055602 (2010).